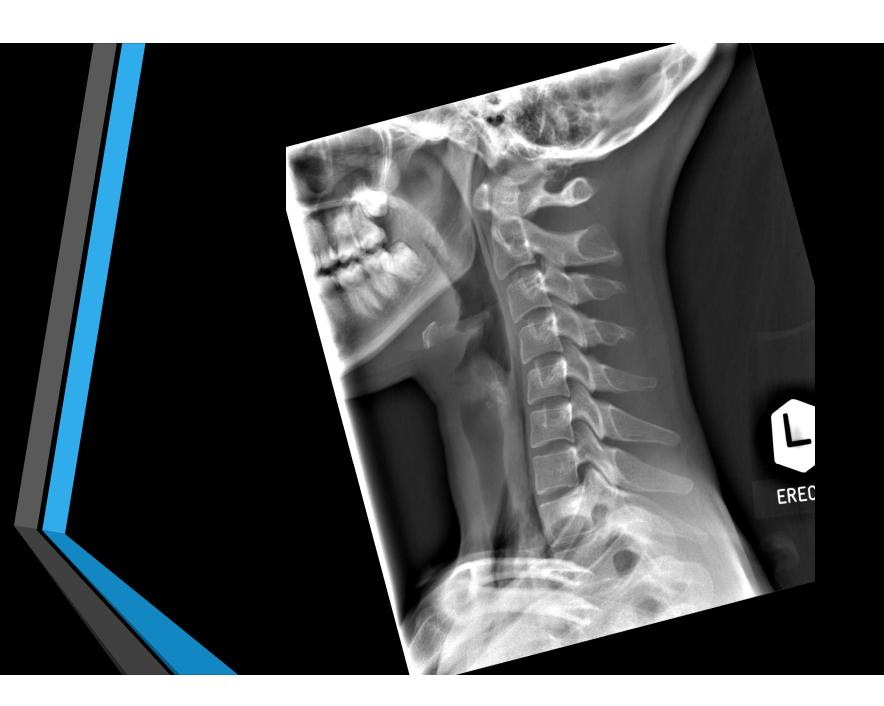
# JCM OSCE July 2017 kwh

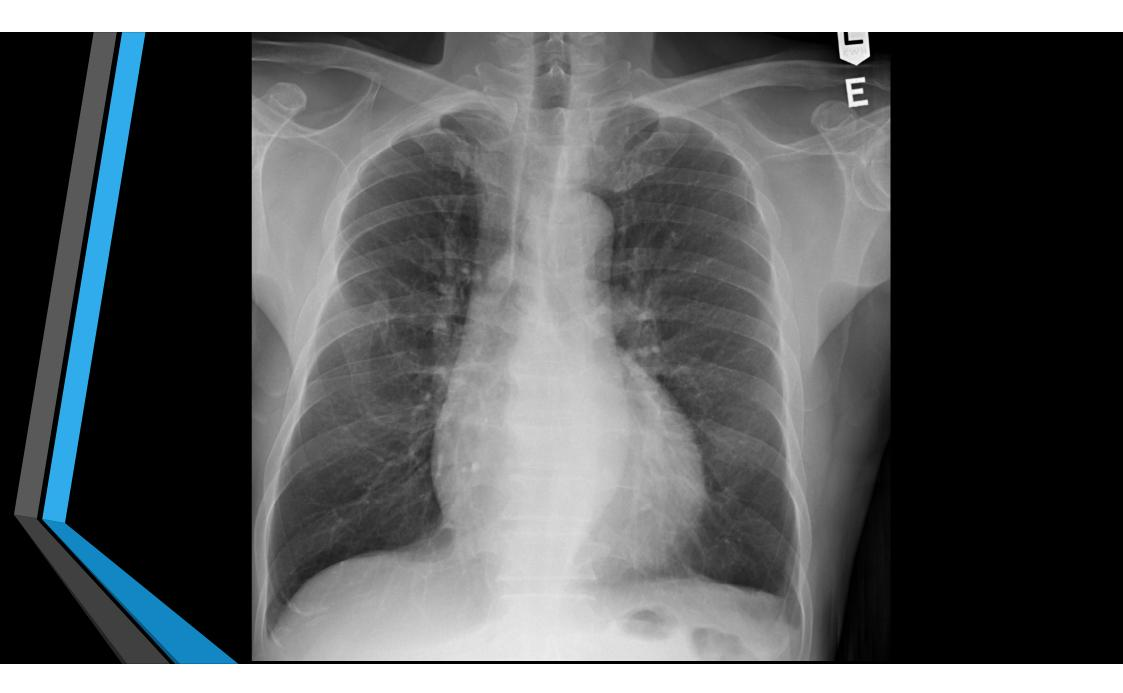
- F/20, university student
- Non-smoker
- Good past health
- Sudden onset of neck pain, chest pain & SOB during written examination
- BP/P normal
- SpO2 98% in room air

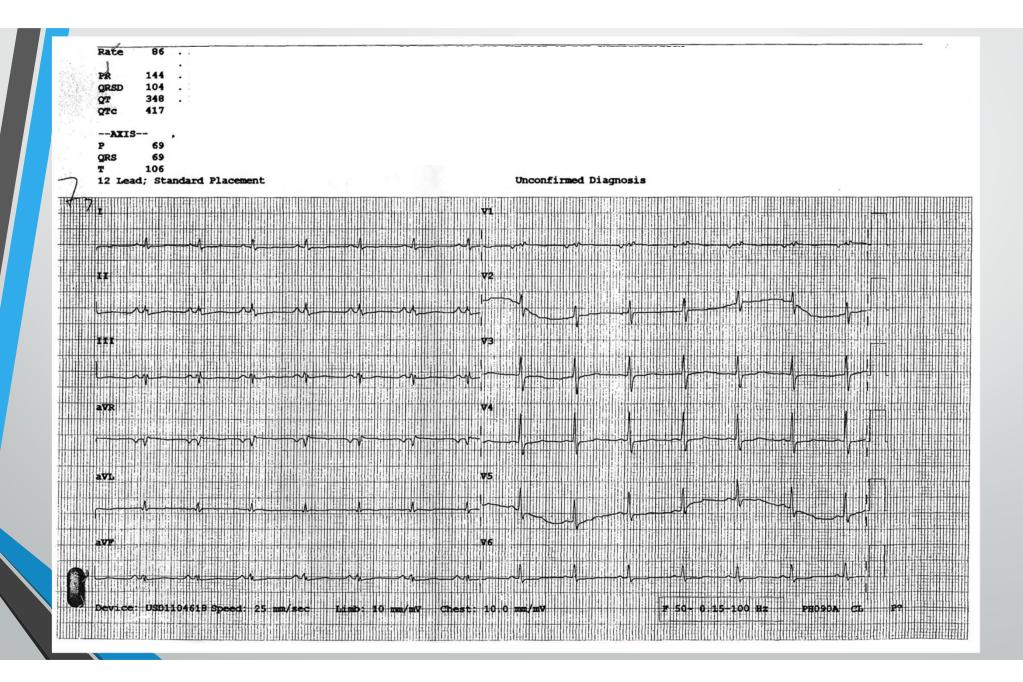




- Diagnosis?
- Etiologies?
- Name one eponymous auscultatory sign associated with the condition
- Management?

- M/45
- Chronic smoker
- PHx: Graves disease with RAI, on T4 replacement
- Chest discomfort x 1/12
- SOBOE+





- Name the CXR abnormalities
- Name the ECG abnormalities
- Clinical diagnosis?
- What other ECG abnormalities could possibly be present in this condition?
- Name the bedside confirmatory test for the clinical diagnosis?
- How to manage the patient?

- M/43
- NSND
- PHx: Crohn's disease FU medical GI
- Left leg lesion x 3/12, started off as small papule
- No trauma history
- Denied drug abuse
- Seen in A&E for several times, wound swab negative x 3 times, not much improved with multiple courses of antibiotics

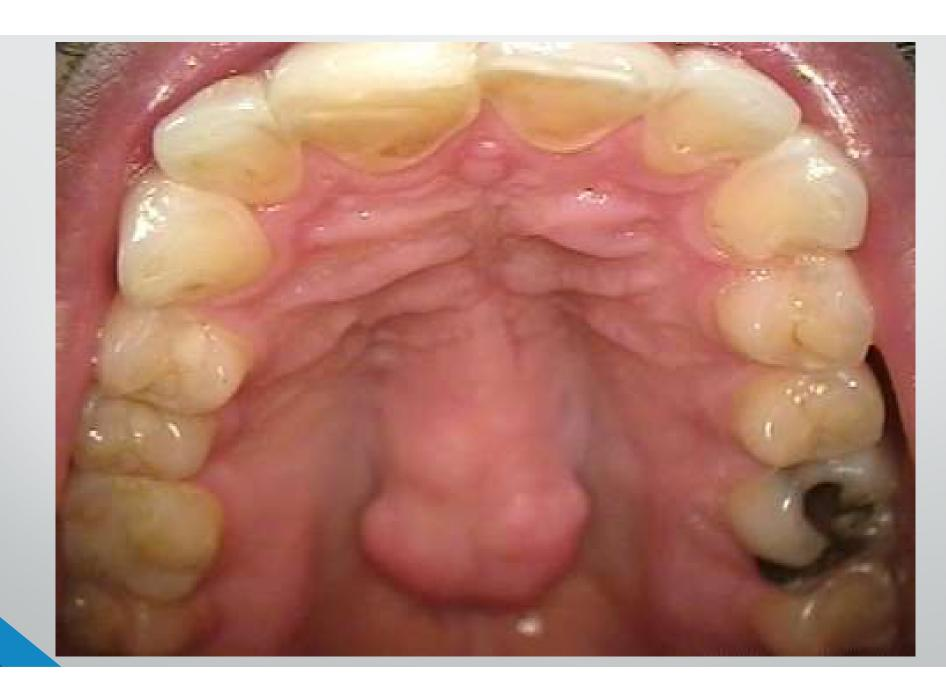
- Physical exam
  - Afebrile
  - Strong peripheral pulses, warm extremities, normal capillary refill
  - Minimal varicose vein
  - Distal sensation normal
  - Clinical picture in next slide



- Describe the lesion
- Differential diagnoses?
- What is the provisional diagnosis in this patient?
- What is the importance of recognizing this condition?
- Investigations?
- Management?

- M/53
- Chronic smoker & chronic drinker
- Cough, RN, sore throat x 3/7
- Seen by GP, referred to A&E for a mass at palate found during throat examination
- P/E
  - Clinical picture in next slide
  - Bony hard
  - Non-tender

No contact bleeding



- What is the clinical diagnosis?
- Indications for referral to specialist?
- Managements?

- F/70
- PHx: DM on insulin, HT
- Dysuria, hematuria & urinary frequency x 3/7
- Temp 37.7°C, BP 142/88, P96
- Abdomen soft, slight suprapubic tenderness, no loin tenderness
- Random H'stix: 13.7
- Urine multistix: RBC+++, WBC+++, Nitrite+
- KUB



- Diagnosis?
- Frequently associated microorganisms?
- Management?

- F/22
- Hip hop dancer
- Fell from upper deck of bed at home 3/7 ago
- Twisted right knee
- Seen by a bonesetter with x-ray taken



- Diagnosis?
- Important clinical tests for the patient?
- Associated injuries?
- Further investigation?
- A&E management?