# OSCE JCM

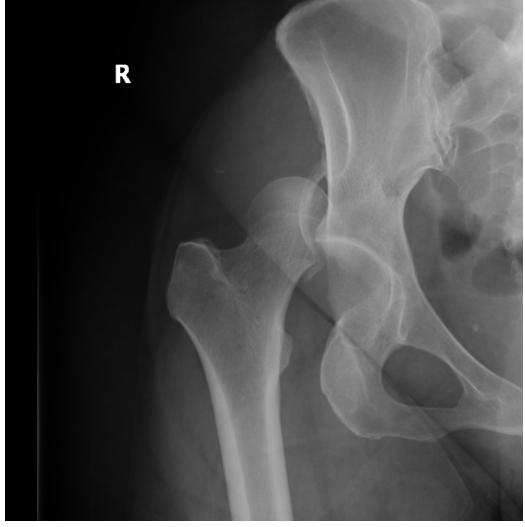
POH
7<sup>th</sup> Dec 2011

- F/40 year old lady
- Driver in a MVC case
- Seat belt used
- Vital sign stable
- Complain of right hip pain, can't walk



- 1. Describe the positive physical finding?
- 2. What differential diagnosis, list two?





- 3. What is the diagnosis?
- 4. What is the name of reduction method
- 5. What medication will you use before procedure?
- 6. How to do it?
- 7. How to test the sciatic nerve injury?

- A 60 year old gentleman present with anal pain for 1 day
- Vital sign stable
- Afebrile
- No trauma history

1. What are the differential diagnosis, list three?



- 2. What is the potential complication?
- 3. What is the treatment in AED?

- 60 years old lady
- Complain of painful skin rash over right side of face
- Vital sign stable

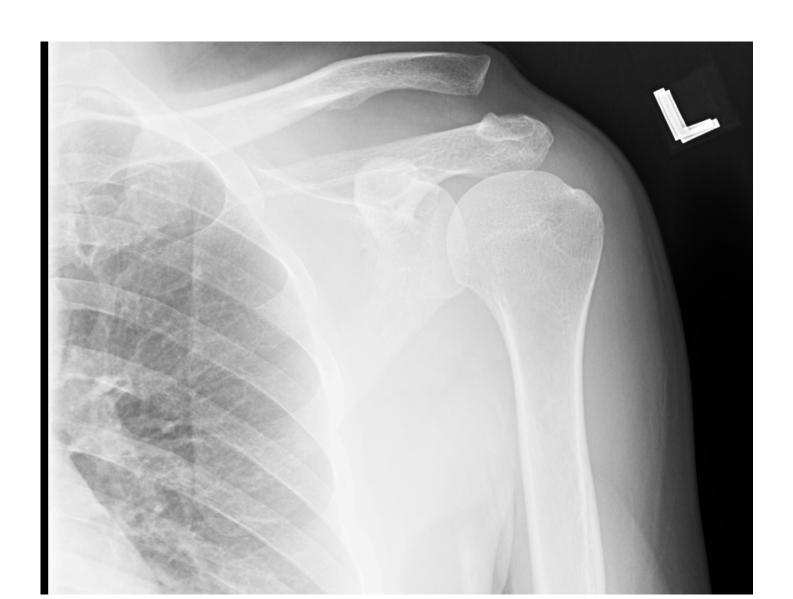


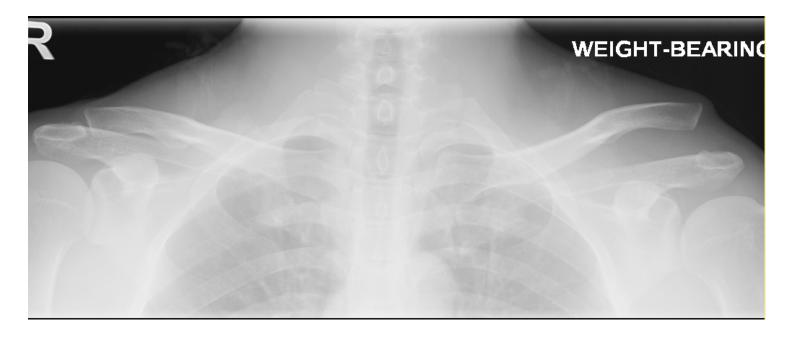
- What is the name of this sign?
- What is the diagnosis?
- Which branch of nerve involved?
- Which part of organ you need to exam?
- What is the typical lesion you need to look for if it is involved?

 A 20 years old gentleman suffer from fell from bicycle and land on left shoulder



- 1. Describe the physical finding.
- 2. What is the differential diagnosis, list three?






- Describe the finding in Xray.
- What is the diagnosis?
- What is the name of classification ?
- Which type does it belong?

- A 80 years old lady with history of left cornea ulcer with surgery done 10 years ago
- Present to AED for injury over her left eye



- 1. Describe what you see?
- 2. What is the management?
- 3. What imaging need to arrange and what do you look for?
- 4. What is the complication?

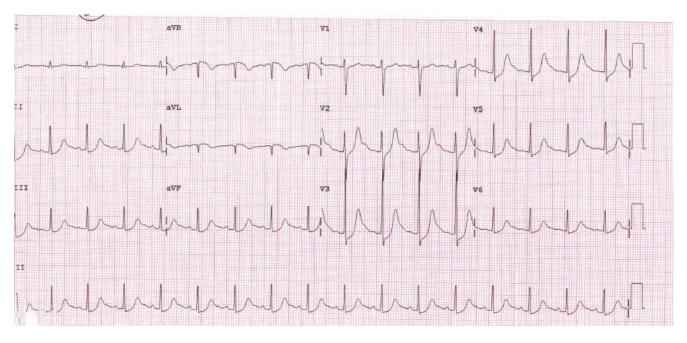
- 20 year old lady
- Suffer from acute delirium, 1 hour after herbal broth for skin condition
- BP 128/75, Pulse 120/min
- Temp 38.1
- Pupil 4mm, bowel sound sluggish
- Clinical: anticholinergic toxidrome



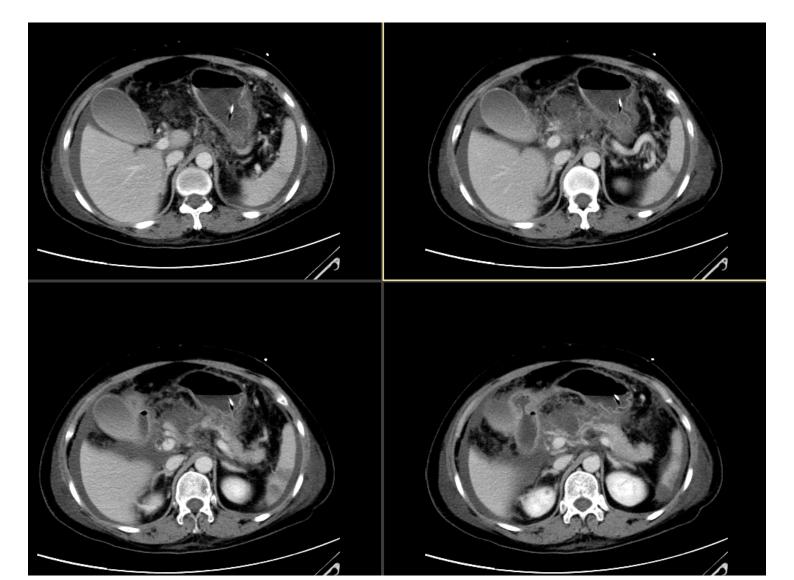
- What herb is likely being substitution in this broth?
- Usually it is substituted by \_\_\_\_\_\_\_
- What is the antidote?
- What is the potential side effect of this antidote?
- What medication is used for this side effect ?

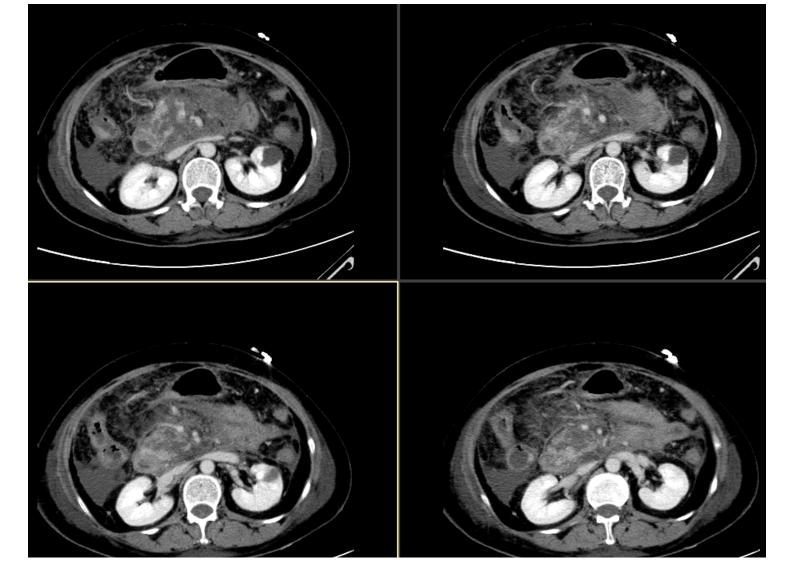
- 61 years old lady
- Chronic alcoholism
- Complain of epigastric pain and vomiting
- ECG was done

## **ECG**



- Comment on the ECG
- What is the possible underlying cause ?
- CT abdomen done, please comment





- Blood for amylase: 5012
- Can you link up the patient condition and explained the ECG changes?